NIU Alumni Outcomes Undergraduate Students

Academic Year 2021-2022

Employment and Additional Education

Accreditation, Assessment and Evaluation





Northern Illinois University Your Future. Our Focus.



Background

Sample

- Undergraduate alumni
 - Summer 2021, Fall 2021, and Spring 2022

Method

- Qualtrics survey
- Surveyed within one-year postgraduation for Summer 2021 and Fall 2021; surveyed within one-month pre/post graduation for Spring 2022

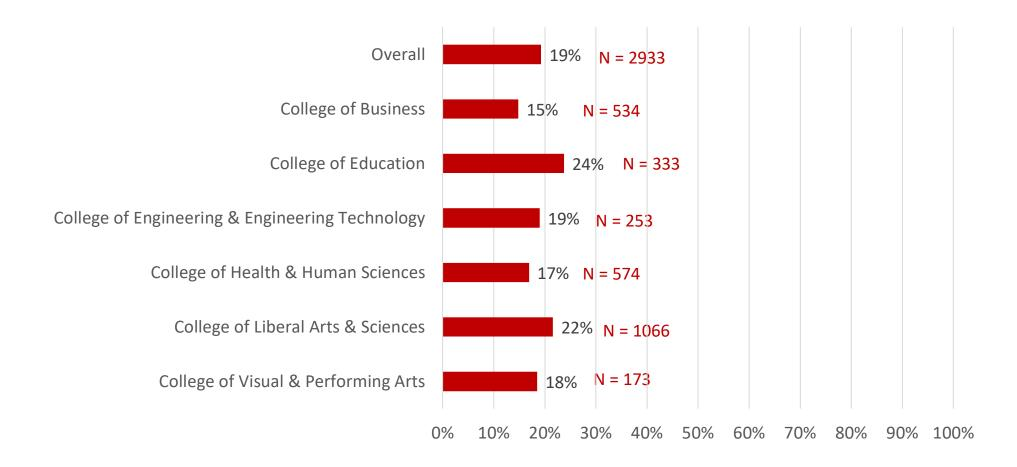
Survey Highlights

- Alumni current employment at time of survey for Summer 2021 and Fall 2021; accepted offers of employment for Spring 2022
- Alumni enrolled in or completed additional education at time of survey for Summer 2021 and Fall 2021; accepted into program for Spring 2022



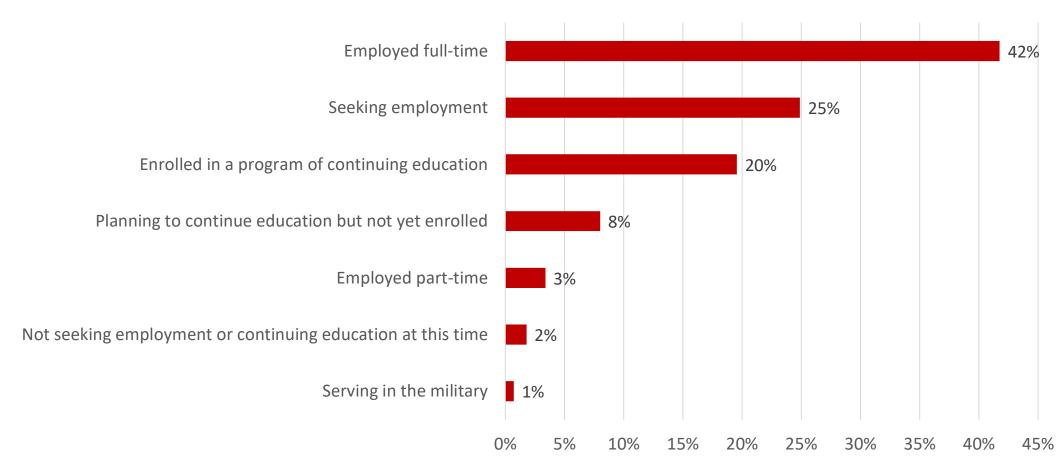
Response Rates

(N = Total Number of Alumni)





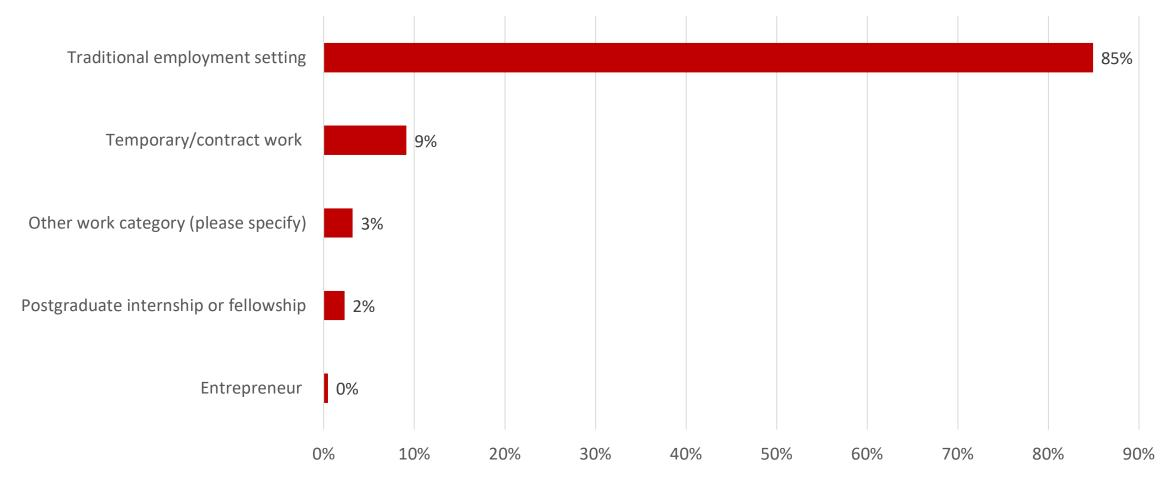
Current Primary Status







Current Primary Employment





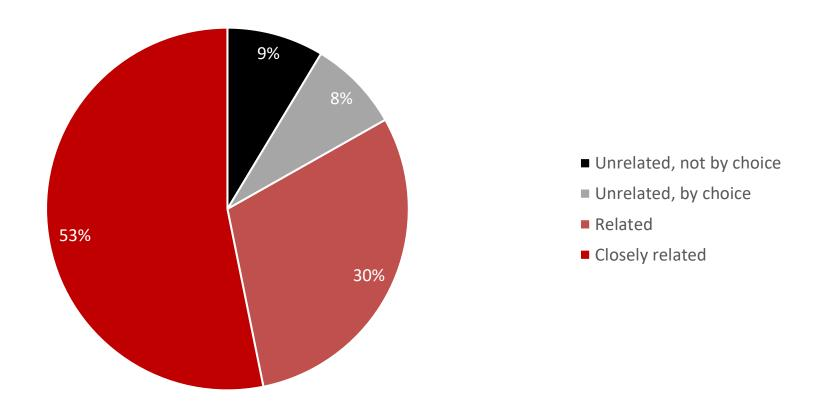


Earnings

	Median	N
Annual earned income (before taxes, in U.S. \$) from current primary employment	\$ 52,000.00	146
Amount of guaranteed first year/signing bonus from current primary employment	\$ 5,000.00	34



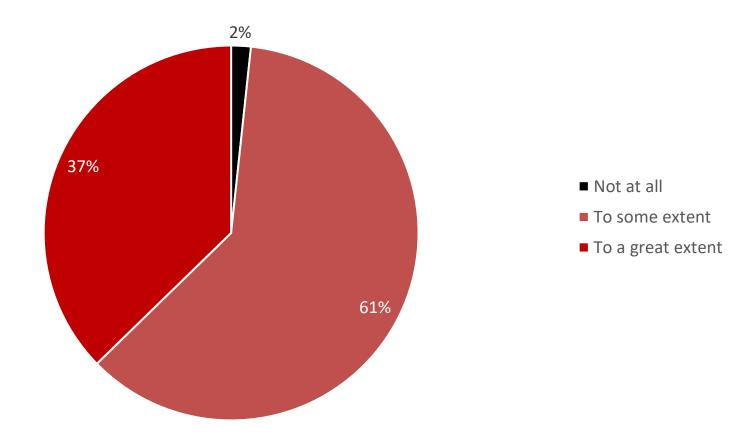
Relatedness of NIU Degree to Current Job



Total Respondents = 220



Preparation to Pursue Additional Education



Total Respondents = 118



For more information, please contact:

Accreditation, Assessment and Evaluation

Northern Illinois University
Swen Parson 316
aae@niu.edu

go.niu.edu/assessment

